© CONTEC Ver.1.07

IEEE802.11n/a/b/g Embedded Wireless LAN (Access point / Station) **FXE3000 Series** FXE3000-US, FXE3000-EU, FXE3000-TW, FXE3000-KR



* Specifications, color and design of the products are subject to change without notice.

Features

Compatible with 4 standards, IEEE802.11n/a/b/g

You can choose 24 ch (W52/W53/W56/W58*1) in the 5 GHz (IEEE802.11n/a), and in the 2.4 GHz (IEEE802.11n/b/g), you can choose from 1 to 13ch *2. So, it is possible to design a flexible wireless network to adjust a radio wave interference.

Supports a various power supply

This product supports an AC adapter (sold separately), DC power supplies from 5 to 30 VDC, and power supplied from the LAN connector.

Multiple operating modes, station (slave station), access point (master station), and repeater.

You can use this product not only as a station (a slave station) but also as an access point (a master station) and as a repeater by switching modes.

The proprietary encryption technology "WSL" that is available along with WPA2/WPA and WEP.

In addition to the certifications for advanced security standards WPA2/WPA and IEEE802.1X, this product is also equipped with our proprietary encryption technology "WSL", which can be used at the same time as these certifications. MAC address filtering and ESSID hiding are also supported.

Features variety of functions, including VLAN and a virtual AP function This product is equipped with a VLAN function for constructing virtual networks and a virtual AP function for operating one AP as multiple virtual APs with different security settings. Also, large capacity event logs (with approximately 15,000 events, which is 7 times our conventional products) can be saved.

- W52: 36, 40, 44, 48ch / W53: 52, 56, 60, 64ch / W56: 100, 104, 108, 112, 116, 120, 124, 128, 132, 136, 140ch / W58: 149, 153, 157, 161, 165ch Supported channels are different depending on the country in which the product is used.
- Supported channels are different depending on the country in which the product is used

Packing List

Main unit (One of the followings)

[FXE3000-US, FXE3000-EU, FXE3000-TW, FXE3000-KR]...1

Setup Guide * ... 1 Serial number Label ...1

CE Declaration ...1 (FXE3000-EU only)

UKCA Declaration ...1 (FXE3000-EU only)

This product is an embedded-type wireless LAN board that is compatible with the wireless LAN standards IEEE802.11n/a/b/g and supports wide input power supplies (5 to 30 VDC) and power supplied from the LAN connector.*

Just connecting this product to a LAN port of an LAN-compliant equipment, then the equipment will features the latest standardscompatible higher security, stable communication and easy maintenance without its OS or CPU.

* The IEEE802.3af and IEEE802.3at standards are not supported.

- * The contents in this document are subject to change without notice.
- * Visit the CONTEC website to check the latest details in the document.
- * The information in the data sheets is as of February, 2022.

Specification

Function specification

Name	Specification	
Unit Type	Station / Access Point / Repeater	
Wired LAN	·	
Ethernet standard	IEEE802.3(10BASE-T), IEEE802.3u(100BASE-TX)	
Port Speed	10/100Mbps/Half Duplex, Full Duplex/ 1	
Wireless LAN	<u> </u>	
Wireless Networking Standard	IEEE802.11n, IEEE802.11a, IEEE802.11b, IEEE802.11g	
Channel	Varies depending on the country in which the product is used.	
IEEE802.11n	<u> </u>	
Data transmission speed *1	300 - 6.5Mbps[MSC0 - 15, Short/Long GI] (Fixed/Auto)	
IEEE802.11a	·	
Data transmission speed *1	54, 48, 36, 24, 18, 12, 9, 6Mbps (Fixed/Auto)	
IEEE802.11b	<u> </u>	
Data transmission speed *1	11, 5.5, 2, 1Mbps (Fixed/Auto)	
IEEE802.11g	·	
Data transmission speed *1	54, 48, 36, 24, 18, 12, 9, 6Mbps (Fixed/Auto)	
Security	·	
IEEE802.11n	WPA(AES), WPA2(AES), WPA-PSK(AES), WPA2-PSK(AES), WSL(combination mentioned above are possible)	
IEEE802.11a/b/g	WEP(open/ Shared Key /Auto), WPA(AES, TKIP), WPA-PSK(AES,TKIP), WPA2(AES, TKIP), WPA2-PSK(AES,TKIP), IEEE802.1X(EAP-TLS, PEAP), WSL(combination mentioned above are possible)	
Antenna	chip-antenna×2 MIMO	
External dimension (mm)	60.0(W) x 89.2(D) x 17.5(H)	
Weight	50g	

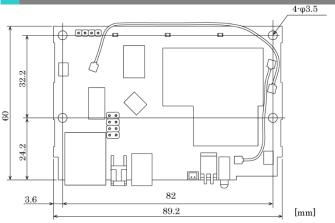
^{*1} These are theoretical values based on their respective wireless LAN standards; they do not indicate actual data transfer rates

Installation Environment Requirements			
Name		Specification	
Input voltage range		5VDC±5% (DC Jack), 5 - 30VDC±5% (power connector), 24VDC±10% (PoE)	
Rating input current		0.83A (5VDC input), 0.15A (30VDC input) (Max.), 0.18A (PoE input 24V)	
Operating ambient temperature		0 - 50°C	
Operating ambient humidity		10 - 90%RH (No condensation)	
Floating dust particles		Not extreme	
Corrosive gases		None	
Approval FXE3000-US		FCC, IC, WPC, IMDA, UL/cUL, RoHS Compliant	
standards	FXE3000-EU	CE Marking (RE, RoHS), NBTC, UKCA	
	FXE3000-TW	NCC, RoHS Compliant	
	FXE3000-KR	KC, RoHS Compliant	

FXE3000 Series

^{*} The language of the Setup Guide varies depending on the product.

External Dimensions



List of Option

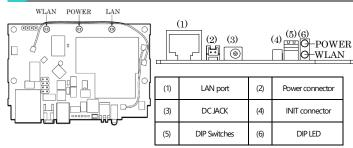
FX-AC053 AC Adapter

FX-ANT-CEX2 SMA Coaxial conversion Cable (0.12m) FX-ANT-CEX3 SMA conversion Cable (0.2m) FX-ANT-C05 Extension Cable (0.5m)

FX-ANT-C05 Extension Cable (0.5m FX-ANT-C12 Coaxial Cable (12m) FX-ANT-C25H Coaxial Cable (25m)

FX-ANT-A8 5GHz/2.4GHz Board mounting Antenna

Component Name



Power Supply

Using the DC JACK

The power plug to be used must conform to EIAJ voltage classification 2.

⚠ CAUTION .

When supplying power via the LAN connector, do not use a combination of power supplied from the power connector and the AC adapter.

When supplying power, only use a single power supply method.

Using the Power connector

The power connector in Figure 1 can be used to supply power from an external source. Use the following power cable or its equivalent.

A .	$C \Delta$	TIT	ION

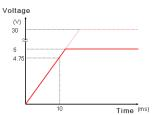
When supplying power from the power connector, do not use a combination of power supplied via the LAN connector and the AC adapter.

Power connector			
Housing: JST S02B-PASK-2(LF)(SN) Cable: AWG28-16(equivalent to it)			
Pin No.	Name	Operation / Function	
1	Vi+	5-30VDC±5%	l pin
2	Vi-	GND	

When supplying the LAN cable power

⚠ CAUTION

- Create the power cable correctly as specified. Using the power cable with the housing pins assigned wrong numbers may result in device faults or accidents.
- The input voltage range of this product is from 5 to 24 VDC ±5%. Supply power outside that range may result
 in device faults or accidents.
- Use the power supply whose supply voltage rises to at least 4.75VDC within the input voltage range within 10ms. Using a power supply which does not satisfy this condition may result in device faults or accidents.
- Input voltage range: 5 to 30 VDC ± 5%. Use a power supply that rises to 4.75 VDC or higher in the input
 voltage range within 10 ms. There is a risk of damage to the device or accident if a power supply outside this
 range is used.



Connecting the external antenna

This product uses a MIMO antenna system, which allows two antennas to be used simultaneously. When connecting the external antennas, connect two antennas.

Remove the white harnesses from connectors 1 and 6 and from connectors 2 and 5.

Connect an FX-ANT-CEX2 or FX-ANT-CEX3 conversion cable to connectors 5 and 6, and connect an optional CONTEC antenna to the end of each conversion cable.

Recommended removal tool: U.FL-LP-N-2 (HRS)



Differences from FXE2000 Series

FXE3000 Series, the higher-grade model of the conventional FXE2000 Series, has the main differences as follows:

	FXE3000 Series	FXE2000 Series
External dimension (mm)	60.0(W) x 89.2(D) x 17.5(H)	87.0(W) x 89.2(D) x 17.5(H)
	0.15A (30VDC input) (Max.),	1.05A (5VDC input), 0.19A (30VDC input) (Max), 0.24A (PoE input 24V)

FXE3000 Series in use channel

FXE3000 number of channels that can be used in the Series are as follows.

		Access point / Repeater	Station
	11b/g/n (2.4G)	1ch, 2ch, 3ch, 4ch, 5ch, 6ch, 7ch, 8ch, 9ch, 10ch, 11ch	1ch, 2ch, 3ch, 4ch, 5ch, 6ch, 7ch, 8ch, 9ch, 10ch, 11ch
FXE3000-US	11a/n (5G)	36ch, 40ch, 44ch, 48ch, 149ch, 153ch, 157ch, 161ch, 165ch	36ch, 40ch, 44ch, 48ch, 52ch, 56ch, 60ch, 64ch, 100ch, 104ch, 108ch, 112ch, 116ch, 132ch, 136ch, 140ch, 149ch, 153ch, 157ch, 161ch, 165ch
	11b/g/n (2.4G)	1ch, 2ch, 3ch, 4ch, 5ch, 6ch, 7ch, 8ch, 9ch, 10ch, 11ch, 12ch, 13ch	1ch, 2ch, 3ch, 4ch, 5ch, 6ch, 7ch, 8ch, 9ch, 10ch, 11ch, 12ch, 13ch
FXE3000-EU	11a/n (5G)	36ch, 40ch, 44ch, 48ch, 52ch, 56ch, 60ch, 64ch, 100ch, 104ch, 108ch, 112ch, 116ch, 120ch, 124ch, 128ch, 132ch, 136ch, 140ch	36ch, 40ch, 44ch, 48ch, 52ch, 56ch, 60ch, 64ch, 100ch, 104ch, 108ch, 112ch, 116ch, 120ch, 124ch, 128ch, 132ch, 136ch, 140ch
	11b/g/n (2.4G)	1ch, 2ch, 3ch, 4ch, 5ch, 6ch, 7ch, 8ch, 9ch, 10ch, 11ch	1ch, 2ch, 3ch, 4ch, 5ch, 6ch, 7ch, 8ch, 9ch, 10ch, 11ch
FXE3000-TW	11a/n (5G)	56ch, 60ch, 64ch, 100ch, 104ch, 108ch, 112ch, 116ch, 132ch, 136ch, 140ch, 149ch, 153ch, 157ch, 161ch, 165ch	56ch, 60ch, 64ch, 100ch, 104ch, 108ch, 112ch, 116ch, 132ch, 136ch, 140ch, 149ch, 153ch, 157ch, 161ch, 165ch
	11b/g/n (2.4G)	1ch, 2ch, 3ch, 4ch, 5ch, 6ch, 7ch, 8ch, 9ch, 10ch, 11ch, 12ch, 13ch	1ch, 2ch, 3ch, 4ch, 5ch, 6ch, 7ch, 8ch, 9ch, 10ch, 11ch, 12ch, 13ch
FXE3000-KR	11a/n (5G)	36ch, 40ch, 44ch, 48ch, 52ch, 56ch, 60ch, 64ch, 100ch, 104ch, 108ch, 112ch, 116ch, 120ch, 124ch, 149ch, 153ch, 157ch, 161ch	36ch, 40ch, 44ch, 48ch, 52ch, 56ch, 60ch, 64ch, 100ch, 104ch, 108ch, 112ch, 116ch, 120ch, 124ch, 149ch, 153ch, 157ch, 161ch

FXE3000 Series 2